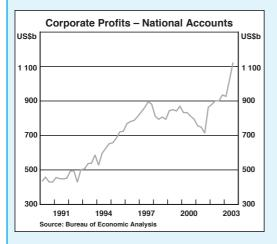
Box A: US Corporate Profits

A positive development in the global economy over the past couple of years has been the substantial rebound in US corporate profits. Although interpretation of earnings data remains difficult, due to methodological differences in the construction of the various measures (for details see Box A, *Statement on Monetary Policy*, February 2002), the rebound is evident in both national accounts and financial reporting-based estimates.

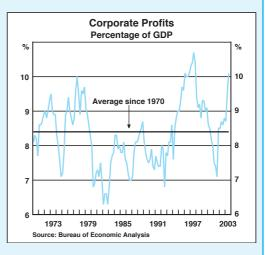
The national accounting estimate of profits remains the best available as it is consistent over time and captures all profits earned by US companies. After falling 20 per cent in the four years between September 1997 and September 2001, national accounts gross profits rebounded 58 per cent over the two years to September 2003 (Graph A1). Over the year to September last year (the most recent data available) gross profits grew by 25 per cent – a significantly stronger rise than seen in the recovery from the early-1990s recession.



Graph A1

As a consequence of this rise, the profit share of US output has also recovered (Graph A2). After falling to 7.1 per cent of GDP in the September quarter of 2001 (near historical lows), the profit share recovered to 10.1 per cent by the September quarter 2003 – well above the 8.4 per cent average since 1970.





The strong growth observed in the national accounting measure of profits has also been reflected in financial measures of corporate earnings such as 'as reported' earnings and 'operating' earnings (Graph A3).

The profits recovery has been driven by continued strong productivity growth in conjunction with subdued compensation growth (due to the weak labour market), which has seen unit labour costs fall by 5 per cent since June 2001 – the largest fall on record (Graph A4).

The restoration of the profit share has been an important factor behind the recovery in investment spending seen over recent quarters. x_1 150

100

50

0

1995

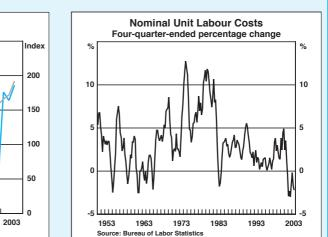
1997

Source: Standard and Poor's

'As reported' earnings

1999

2001



Graph A4

=