

### **Teacher Immersion Event 2024**

H.C. Coombs Centre, Kirribilli 19 July 2024





## **Recent Trends in Inflation** Kevin Lane (Economic Analysis Department)





# Inflation

"How much prices are changing for things households spend on"

# Inflation

"How much prices are changing for things households spend on"

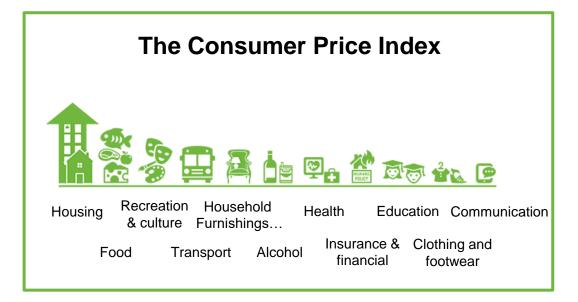
Usually over a quarter or year

# Inflation

"How much prices are changing for things households spend on"

Usually over a quarter or year

Not businesses

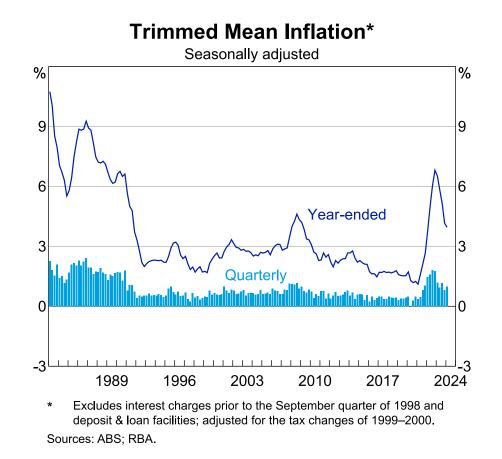


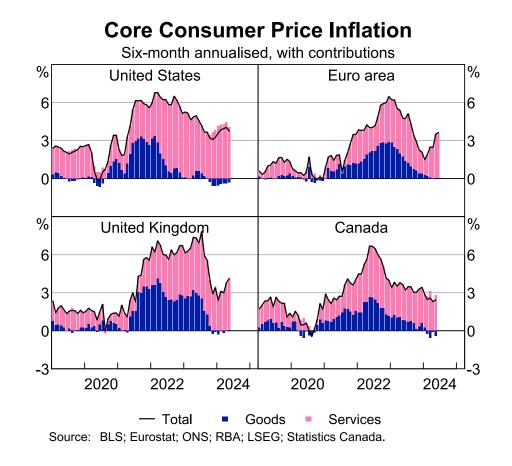


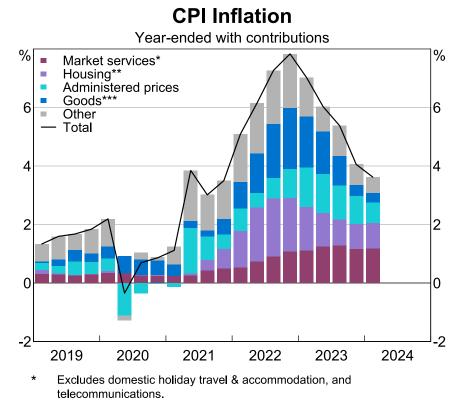
Housing Administered prices Goods

Market services

Housing Recreation Household Health Education Communication & culture Furnishings... Food Transport Alcohol Insurance & Clothing and financial footwear



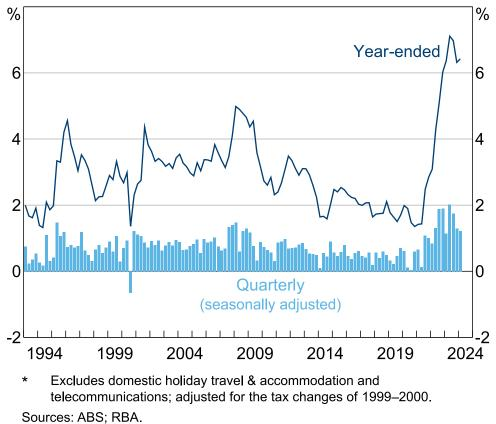




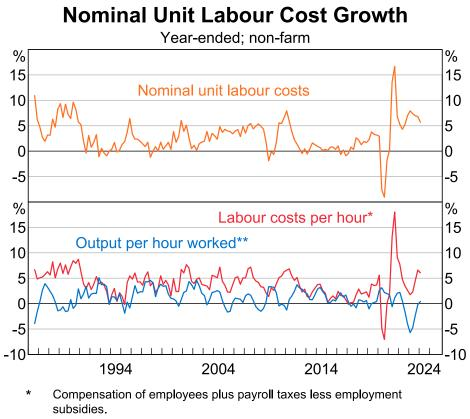
- \*\* Includes rents and new dwellings.
- \*\*\* Excludes fruit and vegetables.

Source: ABS; RBA.



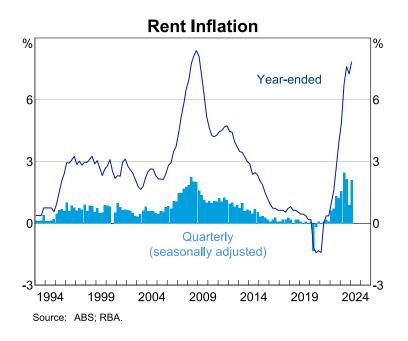


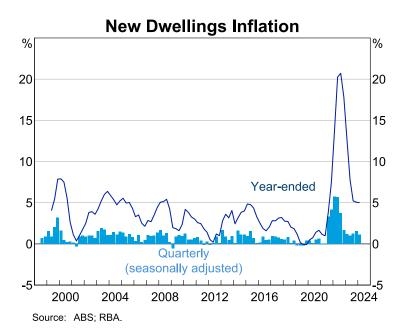
Growth in unit labour costs ≈ wages growth – productivity growth

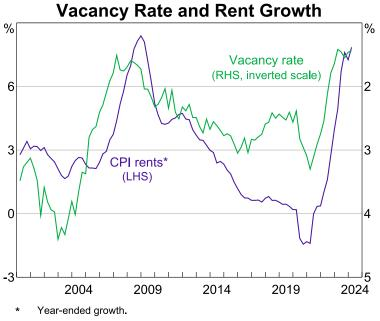


\*\* Includes self-employed.

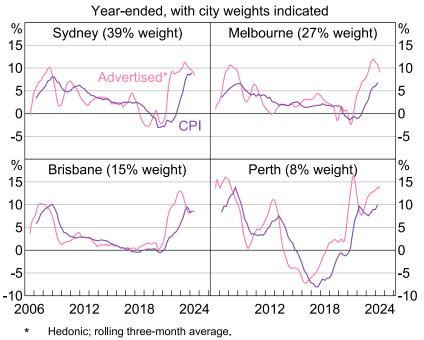
Source: ABS; RBA.





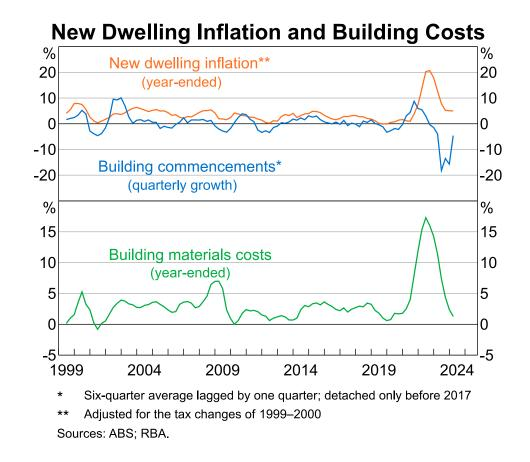


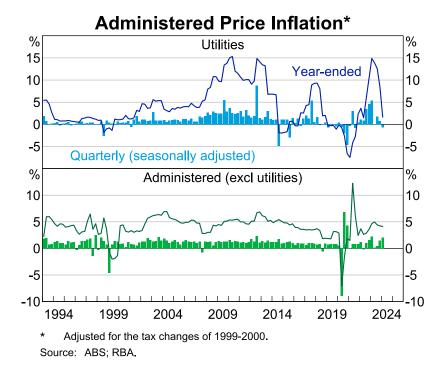
Sources: ABS; RBA; REIA.

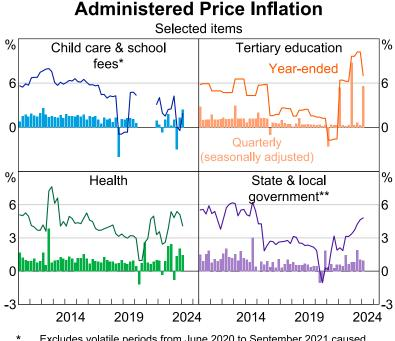


Sources: ABS; CoreLogic; RBA.

#### **Rent Inflation**

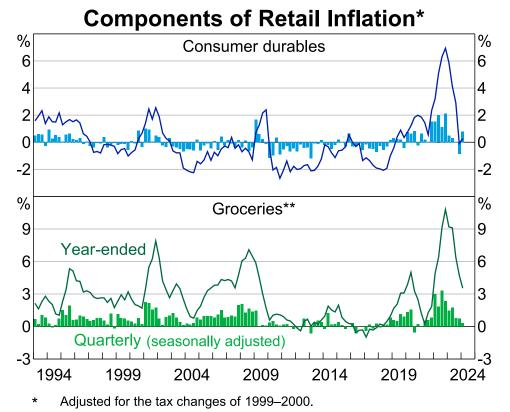






- Excludes volatile periods from June 2020 to September 2021 caused by the government's free child care policy.
- \*\* Includes urban transport fares, property rates & charges and other services in respect of motor vehicles.

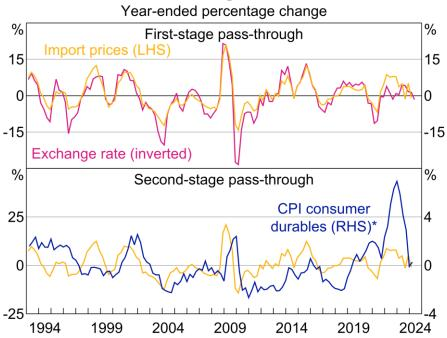
Source: ABS; RBA.



\*\* Excludes fruit & vegetables.

Sources: ABS; RBA.

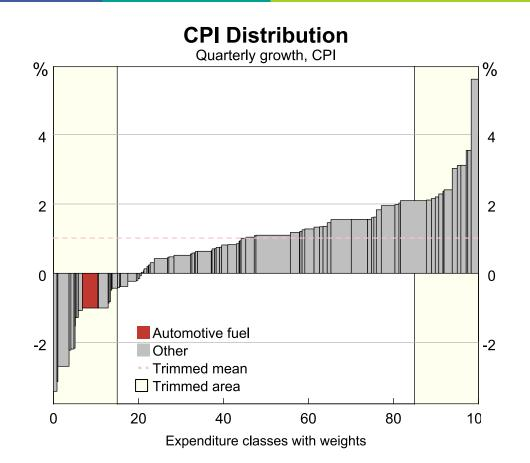
### Durables Import Prices and the Exchange Rate

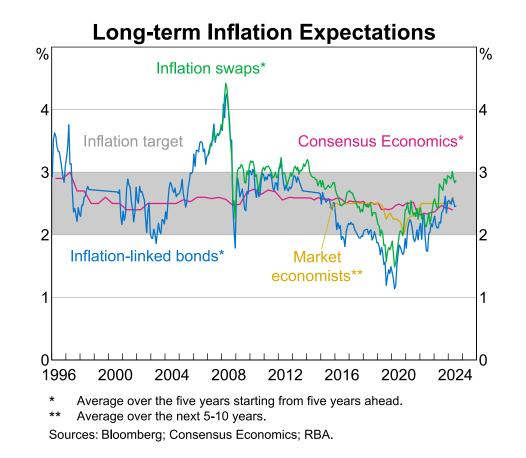


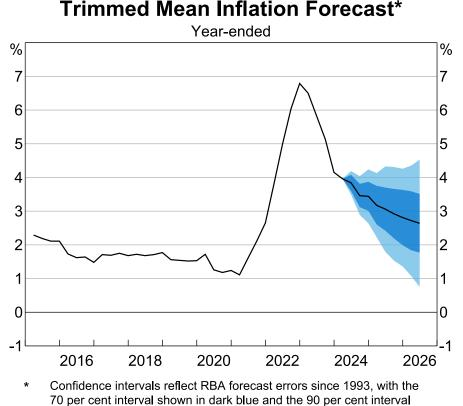
\* Adjusted for the tax changes of 1999-2000. Sources: ABS; RBA.

#### **Automotive Fuel Prices\*** Cents per litre, weekly c/L c/L Quarter average Weighted average of unleaded and diesel fuel. \*

Sources: Australian Institute of Petroleum; RBA.







### **Trimmed Mean Inflation Forecast\***

Sources: ABS; RBA.

shown in light blue.